Year 6 Art Knowledge Organiser - Drawing

Previous knowledge required: tone, shading, pattern/texture, hatching and cross hatching	
blending	Shading by changing the pressure applied to the medium and then blending the tones to create a smooth transition
stippling	Shading objects by drawing many small dots to create lighter and darker tones
scumbling	Shading objects by scribbling to create lighter and darker tones
illuminated manu- script	A manuscript in which the text is supplemented with decoration as initials, border and miniature illustrations
positive space	The object in the artwork
negative space	The space around an object in the artwork



Bear and Bunny by Adonna Khare



Animal Imagery in Middle Age manuscripts

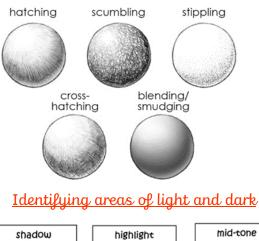


Recumbent Lion by Rembrandt

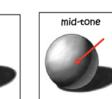


Illuminated manuscript

Types of shading








positive

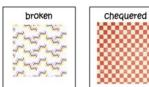
negative

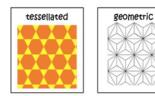
Examples of positive and negative spaces



As this one is an optical illusion the positive and negative space change!

Examples of texture







One side does not attract the eye more than another—the viewer feels all the elements of the pattern have been arranged in a satisfying way

well-balanced

